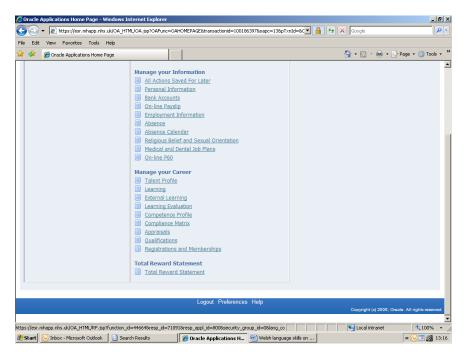
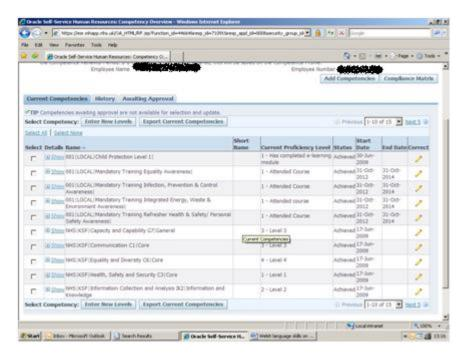


How to register your Welsh language skills on ESR

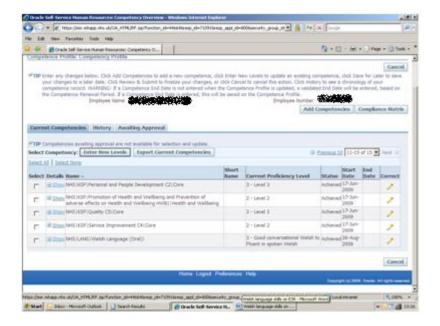
1. Log into your ESR profile



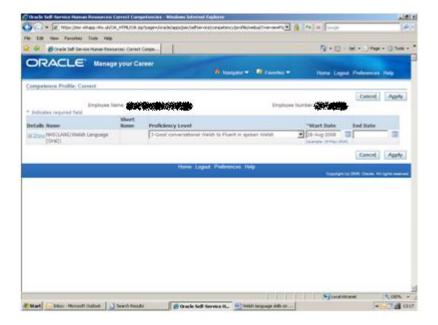
2. In the main screen, click on "competence profile". You will see a screen like this.



3. Go to bottom right of the screen and click on 'next 5'.



4. At the next screen, go the Welsh Language Skills row at the bottom and click on the 'correct' pencil.



- 5. Go to the proficiency secion and click on the down arrow on the left to the Start date column. Choose which level which reflects your Welsh language skills.
- 6. Click on 'apply' button and you have completed the Welsh Language skills section.